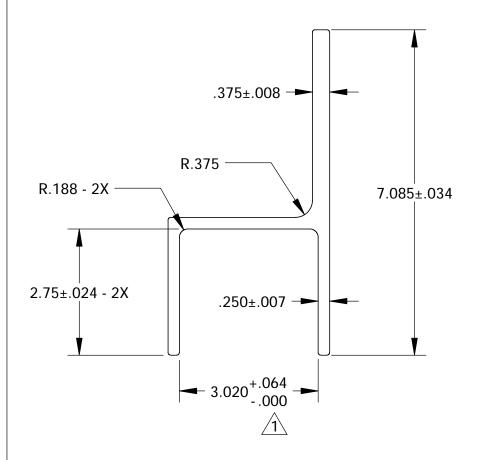
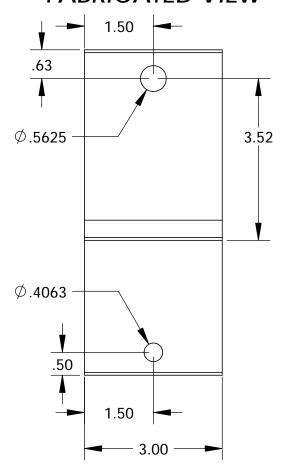
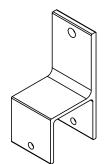
EXTRUDED VIEW



FABRICATED VIEW





NOTES:

- AT BASE OF LEGS, 3.020 +.024/-.000
- 2.) BREAK ALL SHARP CORNERS .060
- 3.) WALL THICKNESS .250 ±.007 UNLESS OTHERWISE STATED.
- 4.) WEIGHT/FT: 4.59 LBS.
- 5.) PART TO BE DEBURRED.

A/6	14171	KDB	06-27-07	CHANGED TOLERANCE ON THE 3.020 DIM TO .064 FROM .040
A /5	13888	KDB	12-18-06	ADDED DEBURRED NOTE.
DWG. REV.	ECR/NDR NUMBER	REVISED BY	DATE	DESCRIPTION

ALL DIMENSIONS ARE IN INCHES UNLESS OTHERWISE STATED TOLERANCES EXCEPT AS NOTED DECIMALS: X ±0.100 XX ±0.060 XXX ±0.030

.XXX ±0.030 .XXXX ±0.010 ANGLES: ±1°

ALL FORMED ANGLES EQUAL 90° UNLESS NOTED OTHERWISE

() INDICATES REFERENCE

THE INFORMATION IN THIS DRAWING IS THE SOLE PROPERTY OF KARAVAN TRAILERS, INC. ANY REPRODUCTION IN PART OR WHOLE WITHOUT THE WRITTEN PERMISSION OF KARAVAN TRAILERS, INC. IS PROFIBIED. APPROVED BY:	TRAILERS
	TITLE:
DRAWN BY:	ALUMINUM EXTRUSION
DOUG DRAY	
DATE: 05-01-03	MAT'L: 6105-T5 OR 6005-T5 ALUMINUM
<i>SHEET:</i> 1 OF 1	FINISH: N/A
SCALE: N/A	<i>DWG. #:</i> 227-00184