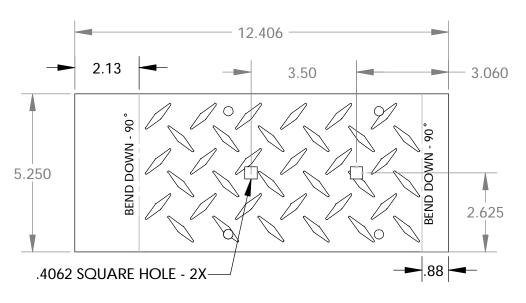
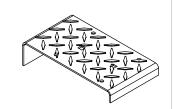
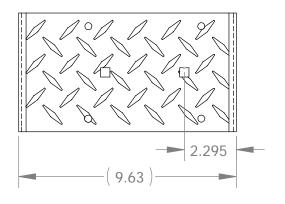
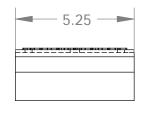
FLAT VIEW

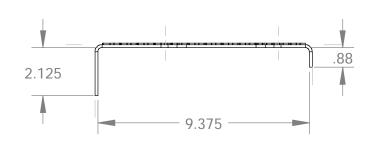




FORMED VIEWS







NOTES:

- 1.) DIAMOND PATTERN IS ONLY ON ONE SIDE OF MATERIAL
- 2.) DIMS. DO NOT INCLUDE HEIGHT OF DIAMOND PATTERN
- 3.) DIE # A 68

В	11324	ALT	02-07-00	SHEAR DIMENSIONS - NOW THREE DECIMAL PLACES (+/030) WAS TWO DECIMAL PLACES (+/060)
Α	N0067	CR	02-08-99	PART CREATED
DWG. REV.	ECR/NDR NUMBER	REVISED BY	DATE	DESCRIPTION

ALL DIMENSIONS ARE IN INCHES UNLESS OTHERWISE STATED TOLERANCES EXCEPT AS NOTED **DECIMALS:**

.XX .XXX ±0.060 ±0.030 ±0.010 XXXX. ANGLES: ±1° ALL FORMED ANGLES EQUAL 90° UNLESS NOTED OTHERWISE

() INDICATES REFERENCE

KARAVAN PROPERTY OF KARAVAN TRAILERS, INC. ANY REPRODUCTION IN PART OR WHOLE WITHOUT THE WRITTEN PERMISSION OF KARAVAN TRAILERS INC. IS PROHIBITED APPROVED BY: TITLE: DOUG DRAY DRAWN BY:

DATE: SHEET:

SCALE:

CRICHTER MAT'L: 02-08-99 1 OF 1

N/A

TRAILERS

FENDER STEP PLATE TANDEM TRAILERS

.125" ALUM. TREAD PLATE

FINISH: N/A DWG. #: 100-01175

OBSOLETE